

Features

Close responsively to the human eye spectrum

Light to Current, Analog output

Operating Temperature : -40 °C ~ +85 °C

Supply Voltage: 2.5 V~ 5.5 V

Package Size : 1.7mm(L)*0.8mm(W)*0.6mm(H)

• RoHS compliant, Pb Free

Applications

TFT LCD TV, plasma TV

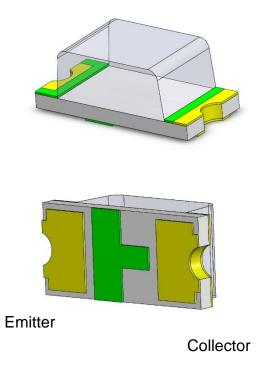
Mobile devices – mobile phones, PDAs

Toys

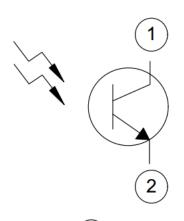
Description

The APTP1708T06 is NPN silicon Phototransistor in SMD type. The spectral response of the ambient light sensor is close to human eyes.

Package Outline



Schematic



- (1) Collector
- 2 Emitter



Absolute Maximum Rating at 25°C

Symbol	Parameters	Ratings	Units	Notes
Vcc	Supply Voltage	-0.5 ~ 6.0	V	
Topr	Operating Temperature	-40 ~ +85	°C	
T _{stg}	Storage Temperature	-40 ~ +100	°C	
T _{sol}	Soldering Temperature	260 ±10	°C	2

Recommended Operating Conditions at 25°C

Symbol	Parameters	Ratings	Units	Notes
T_{opr}	Operating Temperature	-40 ~ +85	Ô	
Vcc	Supply Voltage	2.5 ~ 5.5	V	



Electrical and Optical Characteristics $T_A = 25$ °C (unless otherwise specified)

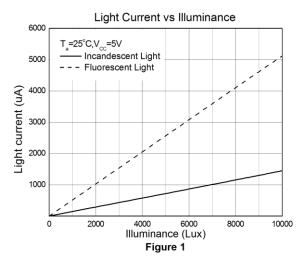
Symbol	Parameters	Test Conditions	Min	Тур	Мах	Units	Notes
I _{CEO}	Dark Current	V _{CE} =10V, Ev=0 Lux	-	-	100	nA	
V _{CE(sat)}	Collector-Emitter Saturation Voltage	Ev=1000Lux I _C =2mA	-	-	0.4	V	
I _{PH1}		V _{CE} =5V, Ev=100 Lux	5	15	-	uA	1
I _{PH2}	Light Current	V _{CE} =5V, Ev=1000 Lux	50	150		uA	l
I _{PH3}		V _{CE} =5V, Ev=1000 Lux	140	520	ı	uA	2
I _{PH3} / I _{PH2}	Photocurrent Ratio	V _{CE} =5V, Ev=1000 Lux	-	3.5	-		
Vo	Saturation Output Voltage	V _{CC} =5V, Ev=1000 Lux R _L =75K	4.5	4.6	-	V	2
λ	Spectral Bandwidth	-	390	-	700	nm	
λρ	Peak Sensitivity	-	-	630	-	nm	
t _r	Rise time	V	-	0.11	-	ms	
t _f	Fall time	$V_{CC}=5V$, $R_L=75K\Omega$	-	0.22	-	ms	

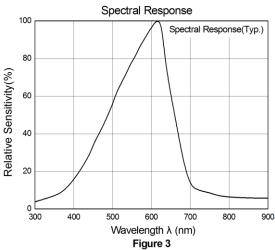
Notes:

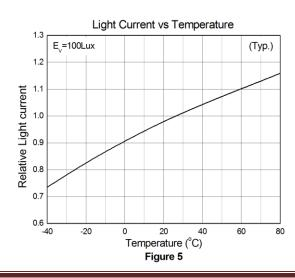
- 1 : White Fluorescent light (Color Temperature = 6500K) is used as light source.
- 2 : Illuminance by CIE standard illuminant-A $\!\!/$ 2856K, incandescent lamp.

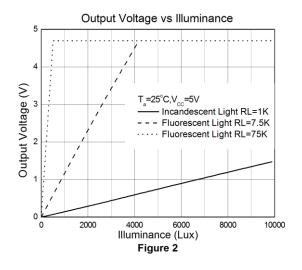


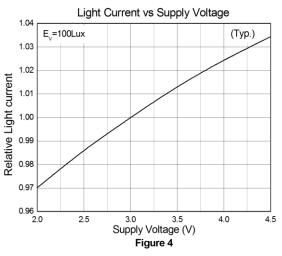
Typical Characteristic Curves

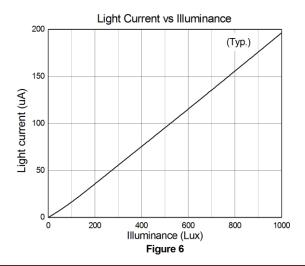










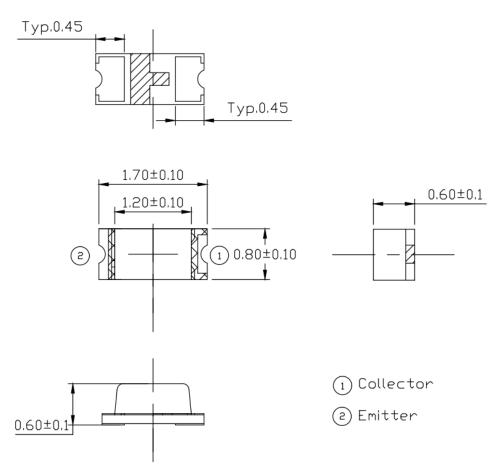


Rev 2

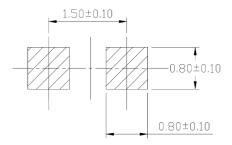
May, 2018



Package Dimension All dimensions are in mm, unless otherwise stated.



Recommended Soldering Mask All dimensions are in mm, unless otherwise state

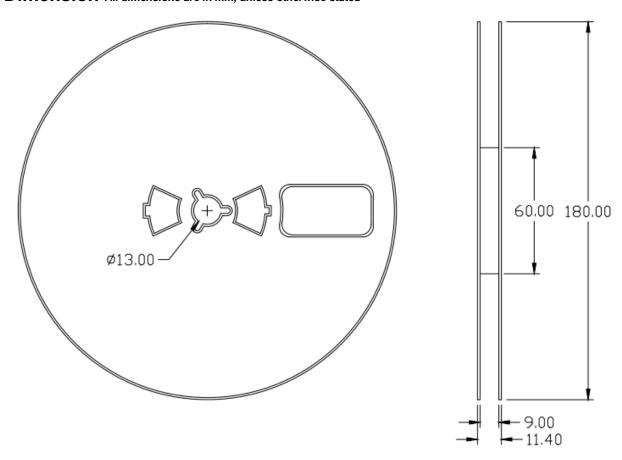


Ordering Information

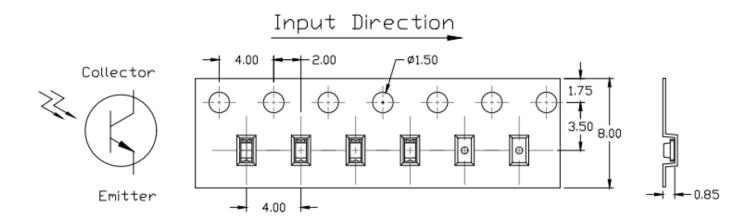
Part Number	Description	Quantity
APTP1708T06	Tape & Reel	4000 pcs



Reel Dimension All dimensions are in mm, unless otherwise stated




Tape Dimension All dimensions are in mm, unless otherwise stated





Label Form Specification



Part no: CTM Production Number

Serial no: Production Number

Lot no: Lot number

Q'ty: Packing Quantity

Date Code: Manufacture Date

Bin Code: IPH Ranks

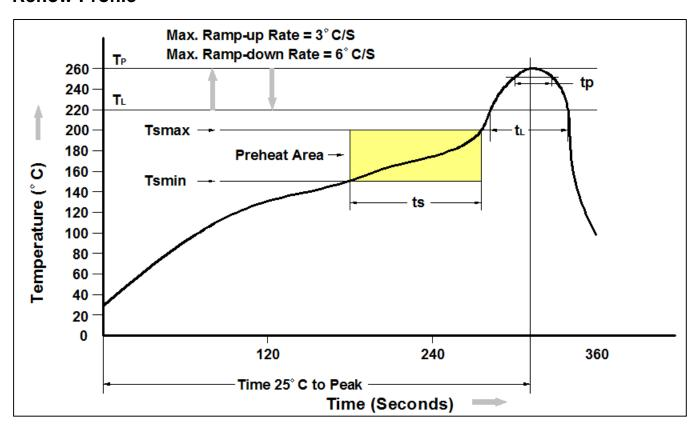
MADE IN CHINA: Production Place

Storage Condition

- 1. Do not open moisture proof bag before the products are ready to use.
- 2. The moisture barrier bag should be stored at 30°C and 90%R.H. max. before opening. Shelf life of non-opened bag is 12 months after the bag sealing date.
- 3. After opening the moisture barrier bag floor life is 168h at 30°C/60%RH. max. Unused LEDs should be resealed into moisture barrier bag. (Refer to J-STD-020 Standard)
- 4. If the moisture absorbent material has faded away or the LEDs have exceeded the storage time, baking treatment should be performed using the J-STD-033 Standard conditions.



Reflow Profile



Profile Feature	Pb-Free Assembly Profile
Temperature Min. (Tsmin)	150°C
Temperature Max. (Tsmax)	200°C
Time (ts) from (Tsmin to Tsmax)	60-120 seconds
Ramp-up Rate (t∟ to t⊳)	3°C/second max.
Liquidous Temperature (T _L)	217°C
Time (t _L) Maintained Above (T _L)	60 – 150 seconds
Peak Body Package Temperature	260°C +0°C / -5°C
Time (t _P) within 5°C of 260°C	30 seconds
Ramp-down Rate (T _P to T _L)	6°C/second max
Time 25°C to Peak Temperature	8 minutes max.



DISCLAIMER

CT MICRO RESERVES THE RIGHT TO MAKE CHANGES WITHOUT FURTHER NOTICE TO ANY PRODUCTS HEREIN TO IMPROVE RELIABILITY, FUNCTION OR DESIGN. CT MICRO DOES NOT ASSUME ANY LIABILITY ARISING OUT OF THE APPLICATION OR USE OF ANY PRODUCT OR CIRCUIT DESCRIBED HEREIN; NEITHER DOES IT CONVEY ANY LICENSE UNDER ITS PATENT RIGHTS, NOR THE RIGHTS OF OTHERS.

CT MICRO ARE NOT AUTHORIZED FOR USE AS CRITICAL COMPONENTS IN LIFE SUPPORT DEVICES OR SYSTEMS WITHOUT EXPRESS WRITTEN APPROVAL OF CT MICRO INTERNATIONAL CORPORATION.

- Life support devices or systems are devices or systems which, (a) are intended for surgical implant into the body, or (b) support or sustain life, or (c) whose failure to perform when properly used in accordance with instruction for use provided in the labelling, can be reasonably expected to result in significant injury to the user.
- A critical component is any component of a life support device or system whose failure to perform can be reasonably expected to cause the failure of the life support device or system, or to affect its safety or effectiveness.